

The Emerging Force in Mineral Sands



June 2019 Joint Pilbara Kimberley Forum

ASX:SFX | sheffieldresources.com.au

Compliance and disclaimer



IMPORTANT: You must read the following before continuing.

Summary information in relation to Sheffield

This presentation contains summary information about Sheffield Resources Limited (ACN 125 811 083) (Company or Sheffield), its subsidiaries and their activities which is current as at the date of this presentation, unless otherwise indicated. The information in this presentation remains subject to change without notice, and Sheffield is not responsible for updating, nor does it undertake to update, it. This presentation should be read in conjunction with Sheffield's periodic and continuous disclosure announcements lodged with the Australian Securities Exchange (ASX), which are available at http://www.sheffieldresources.com.au/irm/content/asx-announcements1.aspx?RID=398 or www.asx.com.au.

COMPETENT PERSONS AND COMPLIANCE STATEMENTS

The information in this report that relates to Exploration Results and Exploration Targets is based on information compiled by Mr Seb Gray, a Competent Person who is a Member of Australian Institute of Geoscientists (AIG). Mr Gray is a fulltime employee of Sheffield Resources Ltd and has sufficient experience that is relevant to the style of mineralisation and type of deposit under consideration and to the activity being undertaken to qualify as a Competent Person as defined in the 2012 Edition of the 'Australiaan Code for Reporting of Exploration Results, Mineral Resources and Ore Reserves'. Mr Gray consents to the inclusion in the report of the matters based on his information in the form and context in which it appears.

The information in this report that relates to the estimation of the Mineral Resources is based on information compiled by Mrs Christine Standing, a Competent Person who is a Member of the Australian Institute of Geoscientists (AIG) and the Australasian Institute of Mining and Metallurgy (AusIMM). Mrs Standing is a full-time employee of Optiro Pty Ltd and has sufficient experience which is relevant to the style of mineralisation and type of deposit under consideration and to the activity which she is undertaking to qualify as a Competent Person as defined in the 2012 Edition of the 'Australasian Code for Reporting of Exploration Results, Mineral Resources and Ore Reserves'. Mrs Standing consents to the inclusion in this report of the matters based on her information in the form and context in which it appears.

Industry data

Certain market and industry data used in connection with or referenced in this presentation, including in relation to other companies in Sheffield's peer group, may have been obtained from public filings, research, surveys or studies made or conducted by third parties, including as published in industry-specific or general publications. Neither Sheffield nor its advisors, or their respective representatives, have independently verified any such market or industry data.

Estimates of resources and reserves and exploration results

This presentation contains estimates of Sheffield's Ore Reserve and Mineral Resources and information that relates to exploration results.

The Mineral Resources and Ore Reserves of Sheffield have been extracted from Sheffield's ASX releases;

- "HIGH GRADE MAIDEN MINERAL RESOURCE AT NIGHT TRAIN" 31 January 2019
- "MINERAL RESOURCE AND ORE RESERVE STATEMENT" 3 October 2018
- "THUNDERBIRD ORE RESERVE UPDATE" 16 March 2017
- "SHEFFIELD DOUBLES MEASURED MINERAL RESOURCE AT THUNDERBIRD" 5 July 2016

The exploration results have been extracted from Sheffield's ASX release's;

- "NEW LARGE HIGH GRADE DISCOVERY SOUTH OF THUNDERBIRD" 13 November 2018
- "EXCEPTIONAL RESULTS CONFIRM MAJOR DISCOVERY AT NIGHT TRAIN" 9 October 2018

A copy of these announcements is available at http://www.sheffieldresources.com.au/irm/content/asx-announcements1.aspx?RID=398 or www.asx.com.au.

The Company confirms that it is not aware of new information or data that materially affects the information in these announcements and, in the case of estimates of mineral resources and ore reserves, that all material assumptions and technical parameters underpinning those estimates continue to apply and have not materially changed.

Bankable Feasibility Study ("BFS")

This presentation contains information that relates to a Bankable Feasibility Study. This information was extracted from the following ASX releases by Sheffield:

THUNDERBIRD BFS DELIVERS OUTSTANDING RESULTS" 24 March, 2017

Other Extracted Information

This presentation contains information extracted from the following ASX releases: "QUARTERLY ACTIVITIES REPORT" 30 January 2019 "QUARTERLY CASHFLOW REPORT" 30 January 2019 "SHEFFIELD SECURES THUNDERBIRD LNG SUPPLY AGREEMENT" 22 January 2019 "SHEFFIELD SIGNS TAURUS DEBT FACILITY AND EPC CONTRACT" 12 November 2018 "NATIVE TITLE AGREEMENT SIGNED BY TRADITIONAL OWNERS" 1 November 2018 "FEDERAL ENVIRONMENTAL APPROVAL GRANTED FOR THUNDERBIRD" 28 September 2018 "MINING LEASE GRANTED OVER THUNDERBIRD MINERAL SANDS PROJECT" 26 September 2018 "NAIF PPROVES LOAN FACILITIES TOTALLING A\$95M" 19 September 2018 "NATIVE TITLE UPDATE: SHEFFIELD SIGNS CO-EXISTENCE AGREEMENT" 10 September 2018 "FAVOURABLE NATIONAL NATIVE TITLE TRIBUNAL OUTCOME" 28 August 2018 "STATE MINISTER FOR ENVIRONMENT APPROVES THUNDERBIRD MINERAL SANDS PROJECT" 13 August 2018 "GRANT OF MISCELLANEOUS LICENCES" 27 June 2018 "MAIDEN BINDING ILMENITE OFFTAKE AGREEMENT" 21 June 2018 "ADDITIONAL BINDING OFFTAKE SIGNED" 1 February 2018
"BINDING OFFTAKE AGREEMENTS EXCEED 50% OF STG 1 REVENUE" 22 December 2017
"BINDING ZIRCON CONCENTRATE OFFTAKE AGREEMENT SIGNED" 12 December 2017
"COMMENCEMENT OF EARLY WORKS AND TRAINING PROGRAM" 4 December 2017
"SHEFFIELD ANNOUNCES EPC PREFERRED CONTRACTOR" 19 October 2017
"SHEFFIELD MANDATES TAURUS FOR US\$200M DEBT FACILITY' 18 October 2017
"EPA RECOMMENDS APPROVAL OF THUNDERBIRD" 9 October 2017
"SHEFFIELD SECURES SECOND BINDING OFFTAKE AGREEMENT" 25 September 2017
"SHEFFIELD SIGNS MAIDEN BINDING OFFTAKE AGREEMENT" 12 September 2017
"SHEFFIELD LAUNCHES ABORIGINAL EMPLOYMENT PROGRAM" 17 August 2017
"THUNDERBIRD ILMENITE EXCEEDS PREMIUM SPECIFICATION" 13 March 2017
"OUTSTANDING IMPROVEMENTS IN RECOVERIES AND PRODUCT SPECIFICATIONS FROM THUNDERBIRD BFS" 12 October 2016

Compliance and disclaimer



Not financial product advice

This presentation, and the information provided in it, does not constitute, and is not intended to constitute, investment or financial product advice (nor tax, accounting or legal advice). This presentation should not be relied upon as advice to investors or potential investors and has been prepared without taking account of any person's individual investment objectives, financial situation or particular needs. Any investment decision should be made based solely upon appropriate due diligence. Before making an investment objective investors should consider the appropriates of the information horizon advice appropriate to their jurisdiction. Recipients of this presentation are advised to consult their own professional advisers. An investment objectives, including Sheffield, is subject to significant risks, both known and unknown and including (without limitation) risks of loss of income and capital. A number of risks are beyond the control of Sheffield.

Effect of rounding

A number of figures, amounts, percentages, estimates, calculations of value and fractions in this presentation are subject to the effect of rounding. Accordingly, the actual calculation of these figures may differ from the figures set out in this presentation.

Financial data

All currency amounts are in Australian Dollars (\$ or A\$) unless otherwise stated.

Future performance, forward-looking statements and key risks

This presentation contains certain "forward-looking statements". Forward-looking statements can generally be identified by the use of forward looking words such as "forecast", "likely", "believe", "future", "project", "opinion", "guidance", "should", "could", "target", "propose", "to be", "foresee", "aim", "may", "will", "expect", "intend", "plan", "estimate", "anticipate", "continue", "indicative" and "guidance", and other similar words and expressions, which may include, without limitation, statements regarding plans, strategies and objectives of management, anticipated production dates, expected costs or production outputs for the Company, based on (among other things) its estimates of future production of the Thunderbird Project.

To the extent that this presentation contains forward-looking information (including forward-looking statements, opinions or estimates), the forward-looking information is subject to a number of risk factors, including those generally associated with the mineral sands industry. Any such forward-looking statement also inherently involves known and unknown risks, uncertainties and other factors that may cause actual results, performance and achievements to be materially greater or less than estimated. These factors may include, but are not limited to, changes in commodity prices, foreign exchange fluctuations, general economic and share market conditions, increased costs and demand for production inputs, the speculative nature of exploration and project development (including the risks of obtaining necessary licenses and permits and diminishing quantities or grades of reserves), changes to the regulatory framework within which the Company operates or may in the future operate, environmental conditions including extreme weather conditions, geological and geotechnical events, and environmental issues, and the recruitment and retention of key personnel.

Any forward-looking statements are also based on assumptions and contingencies which are subject to change without notice and which may ultimately prove to be materially incorrect, as are statements about market and industry trends, which are based on interpretations of current market conditions. Investors should consider the forward-looking statements contained in this presentation in light of those disclosures and not place reliance on such statements. The forward-looking statements in this presentation are not guarantees or predictions of future performance and may involve significant elements of subjective judgment, assumptions as to future events that may not be correct, known and unknown risks, uncertainties and other factors, many of which are outside the control of Sheffield so there can be no assurance that actual outcomes will not materially differ from these forward looking statements. The forward-looking statements are based on information available to Sheffield as at the date of this presentation. Except as required by law or regulation (including the ASX Listing Rules), Sheffield undertakes no obligation to provide any additional or updated information or update any forward-looking statements, future events or result or new information, future events or results or otherwise.

Indications of, and guidance on, future performance are also forward-looking statements, and include statements in this presentation regarding anticipated mine life, expected or indicative costs, indicative revenues, indicative production outputs and anticipated production dates. To the maximum extent permitted by law, Sheffield and its directors, officers, employees, advisers, agents and intermediaries disclaim any obligation or undertaking to release any updates or revisions to the information to reflect any change in expectations or any change in events, conditions or circumstances on which any such information or statement is based. Nothing in this presentation will, under any circumstances (including by reason of this presentation remaining available and not being superseded or replaced by any other presentation or publication with respect to Sheffield or the subject matter of this presentation), create an implication that there has been no change in the affairs of Sheffield since the date of this presentation. To the maximum extent permitted by law, Sheffield makes no representation or warrety (express or impliced) as to the fairness, accuracy, reliability, currency or completeness of any forward-looking statements contained in this presentation.

Investment risk

As noted above, an investment in Sheffield securities is subject to investment and other known and unknown risks, a number of which are beyond the control of Sheffield. Sheffield (nor its related bodies corporate) does not guarantee any particular rate of return or the performance of the Company, nor does it guarantee the repayment of capital from Sheffield or any particular tax treatment. Prospective investors should make their own enquiries and investigations regarding all information in this presentation, including but not limited to the assumptions, uncertainties and contingencies which may affect future operations of Sheffield and the impact that different future outcomes may have on Sheffield.

Not an offer

This presentation is for information purposes only and does not constitute or form any part of any offer or invitation to sell or issue, or any solicitation of any offer to purchase or subscribe for, any securities in the Company in any jurisdiction. This presentation and its contents must not be distributed, transmitted or viewed by any person in any jurisdiction where the distribution, transmission or viewing of this document would be unlawful under the securities or other laws of that or any other jurisdiction.



Low risk &	Located in a low risk, mining focused jurisdiction with certain key infrastructure already in place (roads, port, etc.)
simple operation	 Conventional heavy mineral sands processing circuit and dozer trap mining underpinning a simple operation with full Mineral Separation Plant designed to produce premium finished products suitable for global markets
	Thick, continuous high grade zone and deposit geometry favours low cost large scale dry mining
	• De-risked development with a fixed price, lump-sum EPC contract covering c. 80% of estimated development capex for Stage 1
BFS update targets	Study is well advanced on lower upfront capital, increased zircon production and deferring construction of the LTR circuit to Stage 2
	 Strengthening Sheffield's position as a globally significant future zircon producer
	Expected to be finalised in Q3 2019
Potential for material	 Strategic value of Sheffield's Dampier Project (which includes Thunderbird) tenements demonstrated with multiple discoveries made along a 160km long trend – potential for significant exploration success
exploration upside	 Night Train already confirmed as a major new mineral sands deposit with multiple high grade intersections – 130Mt inferred resources (1.2% HM cut off grade) @ 0.5% zircon, 1.7% HiTi leucoxene and rutile and 0.7% ilmenite
	Three substantial new mineral sands discoveries also outlined at Buckfast, Bohemia and Concorde
	Exploration potential is all upside, with none of this factored into the BFS, NPV or IRR
Favourable market	 Thunderbird's expected first production in late 2020 or early 2021 to coincide with an expected global zircon and titanium feedstock supply shortage
dynamics	 Current TZMI long term zircon and titanium feedstock pricing is favourable compared to the average pricing applied in the March 2017 Thunderbird BFS (US\$1,435/t² vs. US\$1,381/t for premium zircon and US\$208/t ²vs. US\$183/t for LTR ilmenite, based on current TZMI long term pricing). Current spot zircon price is c. US\$1580 - 1640¹
	 LTR ilmenite (53-57% TiO₂) product is ideally suited as a direct input to both sulphate pigment production and the growing chloride slag markets
	 77% of Stage 1 revenue committed in binding offtake agreements (minimum 2 year tenor, and a 5 year tenor for more than 90% of current contracts) demonstrating strong demand for Thunderbird's products



Management has achieved all key milestones prior to equity funding

Fully permitted and construction ready

- Mining Lease granted, water permits and Federal and State environmental approvals in place
- Native Title Agreement signed
- Equity funding is the last key milestone required before construction
- Construction ready with first production expected in Q4 2020 to Q1 2021



Debt financing 100% secured¹

US\$175m debt facility provided by Taurus

 Northern Australia Infrastructure Fund ("NAIF") Board (Australian Federal Government) has made an investment decision to provide long term debt facilities totalling A\$95m² (expected to enter into definitive documentation by Q2 2019)



EPC contract in place for ore processing plant significantly de-risks project execution

- Engineering, Procurement and Construction ("EPC") contract in place with GR Engineering Services Limited ("GRES") to deliver the process plant and associated infrastructure on a turnkey basis
- De-risked project delivery with lump sum, fixed price contract (A\$366m) which covers approximately 80% of estimated Stage 1 total development capital costs
- GRES to assume substantial performance and metallurgical guarantees
- Construction ready with completion of 100% of process design, site and plant layouts, general arrangements, earthworks and structural design (includes mechanical and electrical equipment specifications, vendor pricing confirmation, procurement plan and detailed project execution plans)
- · Peer review of all design and engineering completed to date
- · Next steps involve site mobilisation and procurement

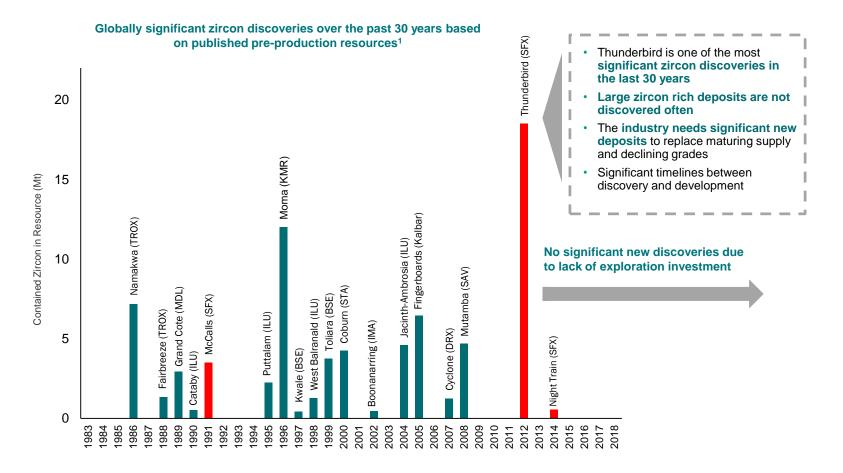
Binding offtake secured for 77% of Stage 1 revenue

- Binding, take-or-pay offtake agreements secured for 100% of Stage 1 zircon products and 50% of Stage 1 LTR ilmenite with a wide selection of offtake parties
- Offtake secured through binding, take-or-pay contracts with a minimum 2 year tenor, and a 5 year tenor for more than 90% of current contracts
- Strong interest for remaining Stage 1 ilmenite (c. 150kt) and Stage 2 products

- 1. Refer to ASX Announcement SHEFFIELD SIGNS TAURUS DEBT FACILITY AND EPC CONTRACT" 12 November 2018
- 2. Tenor and other terms for the NAIF facilities are non-binding and subject to definitive documentation being entered into



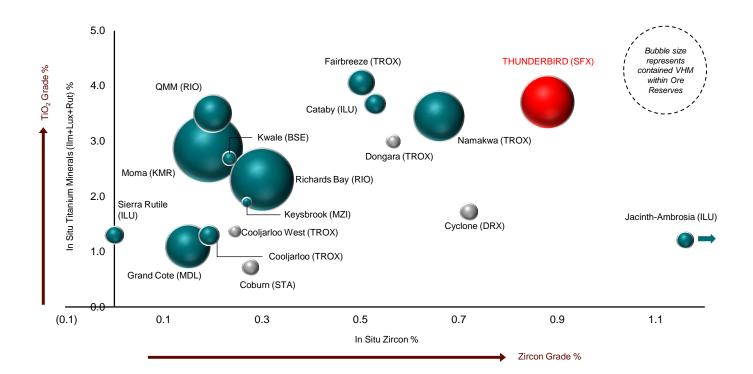
Only opportunity to secure a large scale greenfield zircon project, with no other significant discoveries remaining



1 Thunderbird Mineral Resource as published on the ASX on 5 July 2016. Thunderbird Mineral Resource ranked against published pre-production Mineral Resources of current mineral sands operations and projects > 2M tonnes contained zircon plus selected deposits < 2Mt contained zircon under investigation globally. Data compiled by Sheffield from public sources



Comparison of Ore Reserves and grade between the key global mineral sands deposits^{1,2,3}



Notes:

1. Thunderbird Ore Reserve as published on the ASX on 3 October 2018. Thunderbird Ore Reserves ranked against latest published Ore Reserves of current mineral sands operations and projects under investigation globally. Accordingly, for the operating projects, no account is made for any volumes of product already produced

Green bubbles are operating mines, grey bubbles are Ore Reserves reported but the project is not operating. Only Ore Reserves > 1.2Mt contained VHM shown

3. Data compiled by Sheffield from public sources. This analysis does not illustrate the variance in product value between rutile, leucoxene and ilmenite

8 years of Thunderbird history



A greenfield project rapidly progressed by Sheffield from the grassroots exploration stage which has achieved all key milestones

Milestones pre BFS release

Milestones post BFS release

Dec 2010: EL application Applied for Exploration Licence E04/2083, the eventual Thunderbird deposit	2012: Mai Resource Commenc drilling pro released n Mineral Re Thunderbin	eed first ogram and naiden esource for	2014: Rest expansion Study Significant in total Min Resources released so study resul	, Scoping increase eral and coping	Oct 2015: Increase in scale Released an update to the PFS modelling indicating a substantial increase to scale	Released BFS		May 2018: Port Signed 20 year Port Access Agreement for I term access to a existing bulk ha facility and asso infrastructure	Derby ong an ndling	Sep 2018: Permits Mining Lease, State Federal environmer approvals granted, finalising key permi development	e and ntal	Nov 2018: EPC contract Signed fixed price, lump sum, EPC contract with GR Engineering Services
Sep 2011: Ten Grant Granted the ter for the area sur and including Thunderbird	iement rounding	2013: Industr recognition Awarded the " and Dealers N Forum Best E Company Awa the "Australiar Prospect Awa Explorer of the	Digger Aining merging ard" and Mining rds	project Thunderbird a Level 2 L	t of Mines	Mar 2017: Thunderbird Ore Reserve Update Ore Reserve of 680.5Mt at 11.3% HM	Oct 2017: Tau Mandated Tau arrangers and for a US\$175m facility	rus as lead underwriters	debt NAIF a loan fa	018: NAIF approves acilities g A\$95m	Title Nativ Agree	e Title ement signed Traditional



Thunderbird ideally positioned to help bridge the expected supply gap

1800 US\$/t (CIF) [2,500 kt 1600 2,000 1400 1200 1,500 1000 800 1,000 600 400 500 200 0 0 2010 2011 2012 2013 2014 2015 2025E 2026E 2027E 028E Iluka (base) Existing operations Thunderbird (Sheffield) Toliara (Base) Fingerboards (Kalbar) Boonanarring (Image) Mozambique (Africa Great Wall) Zulti South (Rio Tinto) Balranald (Iluka) Global Demand Zircon Price

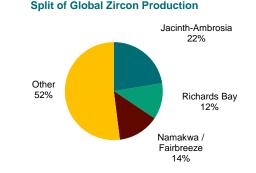
Significant zircon supply gap expected¹

Key observations

- Supply decline of 4.3% p.a. expected up to 2025
 - Supply is dominated by Australia and Sub-Saharan Africa material supply deficit emerges from 2019, due to reserve depletion, jurisdictional risks and limited exploration success
 - In particular, Ore Reserves expected to diminish at the mature, larger scale assets such as Jacinth-Ambrosia and Richards Bay
 - Zircon supply deficit to increase from 2022 as demand outpaces supply growth (even with the onset of new projects)
 - Mine closures at North Stradbroke Island (Australia) in 2019 and Mataraca (Brazil) in 2019
- Supply gap is primarily driven by an expected decline in supply, rather than a forecast increase in demand
- · Thrifting and substitution have reached logical limits
- Reserve depletion of existing projects and jurisdictional risks associated with new projects are expected to tighten supply, supporting zircon's robust price outlook

Zircon supply at risk with c. 50% of global zircon production concentrated in three mature assets

- c. 50% of global zircon production sourced from 3 mature operations:
 - Jacinth-Ambrosia (c. 280ktpa, 10+ years old, Australia)
 - Richards Bay (c. 150ktpa, 40+ years old, South Africa)
 - Namakwa / Fairbreeze (c. 170ktpa, 30+ years old, South Africa)
- Declining grade and ore reserves at these 3 operations will exacerbate the supply deficit
- Additional jurisdictional and geopolitical risk given 2 of the assets are located in South Africa
- Australia's overall zircon output from existing operations is expected to decline substantially to c. 200ktpa by 2026



Conventional and well tested mining techniques

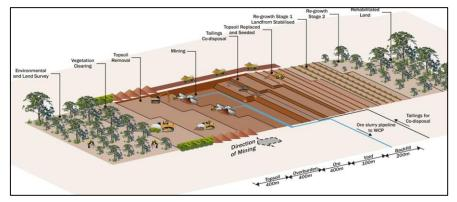


Thunderbird will use conventional and well tested dry mining techniques and equipment currently employed in existing and similar mineral sands operations globally

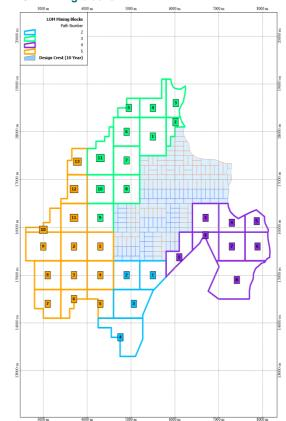
Major mining equipment to be utilised¹

Class	Description	Max utilisation (hrs/month)	Year 1 – 4	Year 5 – 10	Year 11 - 43
70t Excavator	Hitachi ZX690LC-5	500	2	1	1
120t Excavator	Komatsu PC1250SP-8R	500	0	2	3
100t Loader	CAT 992k	500	1	2	2
100t Truck	CAT 777G	500	4	6	7
100t Bulldozer	CAT D11T CD	450	3	6	5
65t Bulldozer	CAT D10T	500	2	3	3
Grader	CAT 16M	500	2	2	3
Water Cart	CAT 745	500	1	1	2
Service Truck	CAT 745	500	1	1	1

Schematic diagram showing mining method



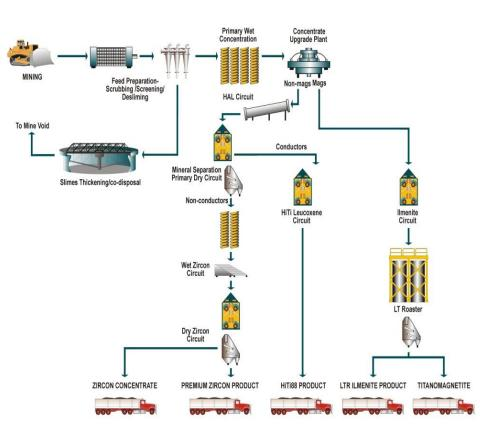
LOM mining blocks¹



Simple and conventional processing circuit



Flowsheet producing five high grade, high quality products



Flowsheet summary

- Conventional and simple heavy mineral sands processing circuit designed by Hatch and Robbins Engineering¹
- Flowsheet produces premium zircon and zircon concentrate
- Ilmenite upgrade via low temperature roast ("LTR") at c. 500° C
- LTR upgrades ilmenite to > 56% TiO₂ which can be used to produce premium sulphate ilmenite, and chloride slag feed
- LTR ilmenite is low in chrome and alkalis with marketleading acid solubility
- The flowsheet has been constant and stable since the 2015 PFS
- Scoping Rare Earth potential of Thunderbird

Recoveries ²	BFS test work
LTR Ilmenite	71.0%
Zircon Premium (66% ZrO ₂)	56.1%
Zircon Concentrate (44% ZrO ₂)	33.0%
Hi-Ti88 Leucoxene	35.3%

Low temperature roast ("LTR") of primary ilmenite



LTR enables the upgrade of Thunderbird's primary ilmenite to >56% TiO₂ which makes it suitable for chloride slag and sulfate pigment processes

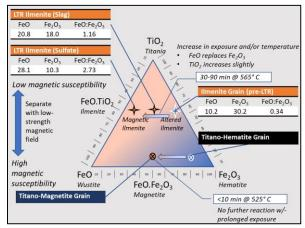
Overview of LTR

- Thunderbird's primary ilmenite product contains TiO₂ with grades of between 38% 48% and contains iron oxides in the form of free hematite and other iron oxides, with very low levels of other contaminants and trace elements
- The free iron gangue particles have similar density, particle size and magnetic susceptibility to the ilmenite particles, and in their primary state, are difficult to separate
- The LTR process (reduction roast) operates at c. 500° C and enhances the magnetic susceptibility of iron oxides to enable their subsequent magnetic separation from the ilmenite grains
- This process also adjusts the FeO:Fe₂O₃ ratio within the ilmenite grains, making Thunderbird LTR ilmenite a premium product and suitable for use as feed for chloride slag and sulfate pigment production
- The conversion of the iron oxides is achieved by exposing the primary ilmenite product to reducing gases, contained in a "syngas" – the syngas is produced in a fluid bed roaster by the partial combustion of liquid natural gas

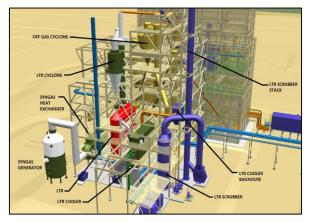
A well understood process

- Roasting of ilmenite products in either oxidizing or reduction atmospheres has been used since the 1950s to selectively enhance the magnetic susceptibility of ilmenite ores¹
- LTR metallurgical test work has been completed via batch and continuous processes with the subsequent separation of the LTR ilmenite product completed by the same group in all cases. In excess of 50 batch tests and 7 continuous tests programs have been completed
- LTR metallurgical test work and process design² has been reviewed by independent technical experts during the debt funding process with the EPC contractor GR Engineering Services reviewing feed design and conducting early engineering
- The LTR roaster is a fluidized bed reactor. Fluidized-bed technology dates to the early 1930s and 1940s with the development and use of the technology in coal gasification and metal refining applications in Germany and by the petroleum industry to speed the reaction of oil feedstock catalytic cracking in the 1930s. Fluid bed technology has since been established as the primary technology for such applications³

Effect of reduction roast on contained ilmenite and hematite



Engineering Design of LTR process



Notes

^{1.} Literature search shows references to alteration of limenites via roasting back until the 1950s. For instance, Bozarth RM et al. 1957, "Magnetisation of limenite-Hematite system at low

temperatures". Letter to the editor of Physical review, volume 108 number I, October I, 1957. Referenced in Joalet Dalene Steenkamp, "Beneficiation of an ilmenite waste 2. Process design by Hatch and Robbins Engineering, based on metallurgical testwork carried out on a 40t bulk sample using full scale & scalable equipment

The Floces design of national and receiving, base of microaling booklet commemorates the designation of The Fluid Reactor as a National Historic Chemical Landmark

BFS update targets reduced capital and improved economics



BFS update targets deferral of the LTR Ilmenite circuit, capital reduction and increased zircon production

De-risking of 2017 BFS

- Since completion of the BFS in March 2017, multiple de-risking milestones have been achieved including:
- Fixed price EPC contract executed with GR Engineering Services (GRES) and reviewed by debt providers and independent technical experts
- Taurus and NAIF debt facilities agreed
- Opex reductions from NAIF funding of infrastructure
- Firm supply contracts and pricing
 - gas supply agreement,
 - mining services contract,
 - village services contract
- Binding offtake agreements for 100% of zircon and 50% of LTR ilmenite
- Global consensus view on zircon structural supply deficit for the foreseeable future

2019 BFS update targets

- Consolidation of all de-risking milestones into a BFS update
- Deferral of the LTR Ilmenite Circuit (LTR)
- Increased Zircon Revenue
- · Financial improvements
- Supported by Independent Consultants
- Expected to be finalised in Q3 2019

Target deferral of the LTR

- Current BFS envisages Stage 1 construction of the LTR
- Over the past 6 months, Sheffield has been investigating the impact of deferring the construction of the LTR to Stage 2
- Ilmenite circuit to be truncated after Concentrate Upgrade Plant (CUP) allowing sale/stockpiling of ilmenite concentrate

Target increased Zircon revenue

- Replace LTR revenue with zircon revenue via increase to zircon throughput
- Flowsheet is a subset of the agreed due diligence and EPC contract assessment

Target financial improvements

- Reduction in upfront capex
- · Maintain debt capacity
- · Reduction in equity funding requirement
- · Reduced construction timeline and working capital requirements
- Higher premium zircon and zircon concentrate volumes
- Improved economics

Study supported by Independent Consultants

- Independent Consultants engaged with prior knowledge of the Thunderbird Project and the mineral sands industry
- · BFS update expected to deliver updated Ore Reserve
- Discussions on off-take for additional production are well advanced

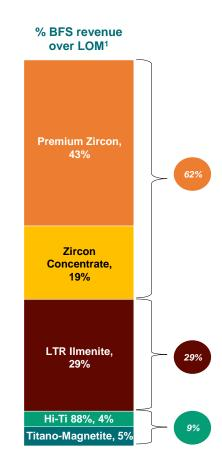
Premium quality products



Production of high quality zircon and ilmenite products



- Premium zircon, zircon concentrate, LTR ilmenite, Hi-Ti 88 and titano-magnetite
- The premium zircon product has high ZrO₂ (> 66% ZrO₂ + HfO₂) and very low contaminant trace elements (low in TiO₂, Fe₂O₃, Al₂O₃), making it suitable for a wide range of applications
 - Suited to ceramics, zirconium chemicals industry, foundry, investment castings and other specialty markets
- · Zircon concentrate provides options in terms of both product and specifications
 - Current preferred approach is to offer a ZrO₂ rich (c. 44% ZrO₂) concentrate to customers for further process upgrading
 - Suited to ceramics (as a blended product), zirconium chemicals industry, foundry and investment castings
- LTR ilmenite (57.0% TiO₂) is a premium ilmenite suited as:
 - Feedstock for sulphate TiO₂ pigment production
 - Feedstock for chloride grade titanium slag and high-purity pig iron production targeted for chloride TiO₂ pigment production
 - A potential blended direct feedstock for chloride TiO₂ pigment production
 - A premium product given its qualities will attract premium pricing in Asia
 - High TiO₂ grade
 - High reactivity ($Fe_2O_3 < 13\%$)
 - Low contaminants Cr₂0₃, MgO and CaO
- Hi-Ti 88 is suitable for a variety of applications including welding electrode applications, production of titanium sponge, and as potential blended feedstock for the chloride TiO₂ pigment process
- Titano-magnetite contains >56% Fe and 10% TiO₂, is low in impurities and is a co-product of the LTR process. Preliminary assessment indicates that Titano-magnetite can be used to protect steel blast furnace hearths against erosion



77% of Stage 1 revenue secured under binding offtake agreements



Robust demand for Thunderbird offtake with Stage 2 offtake 100% available

- · Robust demand for Thunderbird offtake underpinned by:
 - High quality zircon and LTR ilmenite products
 - Long term supply over a 42 year mine life
 - Low risk mining jurisdiction in close proximity to the growing Asian market (China consumes c. 50% of the world's zircon and ilmenite feedstock)
- Existing offtake agreements are binding, take-or-pay contracts with a minimum 2 year tenor (> 90% have a 5 year tenor) and are underpinned by industry standard pricing by negotiation on a quarterly or six monthly basis with fall-back mechanisms to benchmark pricing. No discounts based on quality of the products
- · All offtake contracts automatically extend at the end of the initial contract period
- · Stage 2 volumes currently available for all products for partner groups
- Customer groups in all regions have shown interest in the potential supply of Stage 2 offtake – Sheffield intends to secure offtake agreements for Stage 2 after 100% of Stage 1 offtake is secured
- Binding offtake coverage meets conditions precedent for debt financing under the Taurus syndicated facility agreement

Product has been widely tested and approved by counterparties

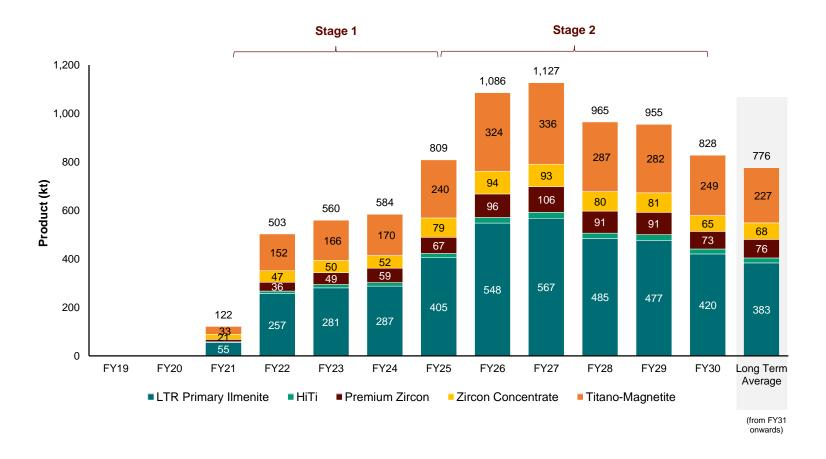
- · Product samples supplied, assessed and fully approved by offtake partners
- Samples have been supplied to global consumers in Europe, China, India, South East Asia and the Americas
 - In excess of 30 premium zircon samples supplied to potential consumers for assessment material approved for use in ceramics, Zr chemicals, fused zirconia, refractories, and foundry applications in all regions
 - 9 samples of zircon concentrate supplied to potential consumer groups in China material approved by all concentrate processors
 - Over 20 samples of ilmenite sent to potential consumer groups for assessment material approved as a direct feedstock in the production of sulfate pigment in both Western and Chinese sulfate pigment plants and also for the production of chloride slag
- After c. 60 samples have been tested by potential consumers, 100% of Stage 1 zircon and 50% of Stage 1 ilmenite product has been fully contracted, demonstrating Sheffield's product is suitable and of high quality, especially for the Asian market

Stage 1 offtake summary

Product	% BFS Revenue	Binding Agreement (% of Stage 1)	Offtake Parties
Premium zircon	43%	100%	Sukaso, Ruby Ceramics, RZI, Qingyuan Jinsheng, Minchem, CFM, Other
Zircon concentrate	19%	100%	Hainan Wensheng, RZI
LTR ilmenite	29%	50%	Bengbu
HiTi-88	5%	In Progress	n/a
Titano-magnetite	4%	In Progress	n/a



LOM plan to deliver 145ktpa zircon and 388ktpa LTR ilmenite on average over a 42 year mine life

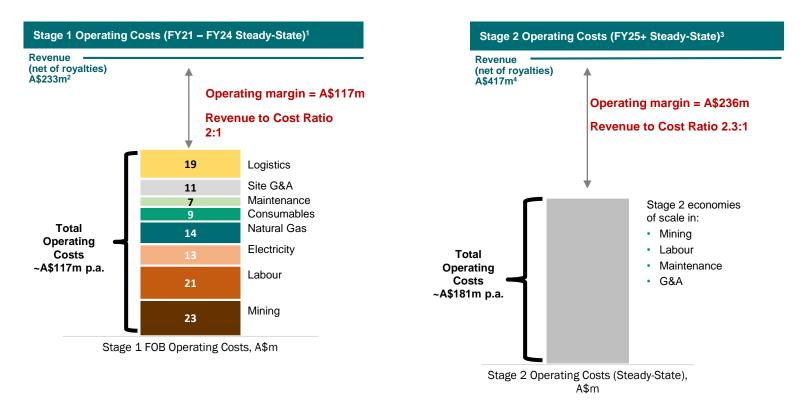


Cautionary statement: This slide sets out production profile information for Stage 1 and Stage 2 of the Thunderbird Project. Such information is derived from the financial model prepared by Sheffield for Stage 1 and Stage 2 of the Thunderbird Project. The financial model for Stage 1 has been provided to Taurus, NAIF and their respective advisers, to underpin the provision of debt finance by Taurus and NAIF for construction of Stage 1. These parties have undertaken detailed due diligence on the input assumptions to, and outputs from, this model. The financial model for Stage 2 is based on current Sheffield management estimates, which will be confirmed prior to a Stage 2, which, where relevant, have been adjusted to reflect contractual outcomes and the results of due diligence on Stage 1. Accordingly, the production profile is not and should not be interpreted as a production target or any other projection of likely future outcomes. Actual volumes produced will be subject to a number of risks and uncertainties and therefore may vary materially from this current, indicative profile. Sheffield does not currently have sufficient certainty (and therefore does not have a reasonable basis) from which to issue any production targets in respect of the Thunderbird Project.

Projected operating costs



Leading Revenue to Cost Ratio

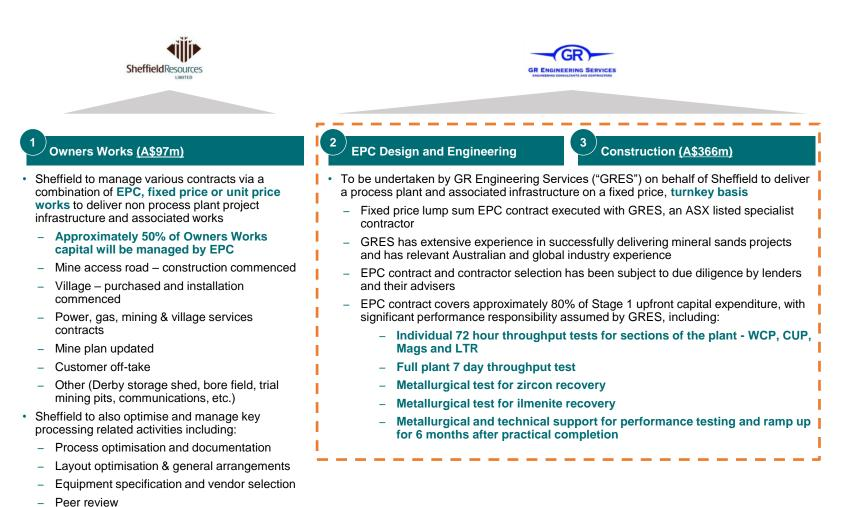


Cautionary Statement: This slide sets out revenue and operating cost information for Stage 1 and Stage 2 of the Thunderbird Project. Such information is derived from the financial model prepared by Sheffield for Stage 1 and Stage 2 of the Thunderbird Project. The financial model prepared by Sheffield for Stage 1 has been provided to Taurus, NAIF and their respective advisers, to underpin the provision of debt finance by Taurus and NAIF for construction of Stage 1. These parties have undertaken detailed due diligence on the input assumptions to, and outputs from, this model. The financial model for Stage 2 is based on current Sheffield management estimates, which will be confirmed prior to a Stage 2, which, where relevant, have been adjusted to reflect contractual outcomes and the results of due diligence on Stage 1. Accordingly, the information set out in this slide is not and should not be interpreted as a forecast or other forward looking statement as to potential revenue or cost outcomes. Sheffield does not currently have sufficient certainty (and therefore does not have a reasonable basis) from which to issue any operating cost or revenue forecasts or other guidance as to potential future outcomes.

- 1. Average FY23-FY24 Stage 1 only on FOB basis
- FOB basis: Based on average Stage 1 production FY23-FY24 of premium zircon 51ktpa, zircon concentrate 53ktpa, LTR ilmenite 287ktpa, Hi-Ti 88 14ktpa and titano-magnetite 170ktpa, and TZMI's long-term price estimates of premium zircon US\$1,435/t, zircon concentrate US\$726/t, LTR ilmenite US\$208/t, Hi-Ti 88 US\$510/t and titano-magnetite US\$48/t
- 3. Average FY26-FY29 assuming Stage 2 expansion occurs on FOB basis
- 4. FOB basis: Based on average Stage 2 production FY26-FY29 of premium zircon 96ktpa, zircon concentrate 87ktpa, LTR ilmenite 519ktpa, Hi-Ti 88 23ktpa and titano-magnetite 307ktpa, and TZMI's long-term price estimates of premium zircon US\$1,435/t, zircon concentrate US\$726/t, LTR ilmenite US\$208/t, Hi-Ti 88 US\$510/t and titano-magnetite US\$48/t

Sheffield Resources

GRES will deliver the process plant and associated infrastructure on a fixed price, turnkey basis



Summary of GRES EPC contract (A\$366m)



GRES will deliver the process plant and associated infrastructure on a fixed price, turnkey basis. All completion risk sits with GRES, including detailed quality assurances

EPC Contract Overview

- On 12 November 2018, Sheffield announced the signing of a A\$366m fixed price, lump sum engineering, procurement and construction ("EPC") contract with GR Engineering Services ("GRES")
- GRES is ASX listed, and is one of Australia's leading process
 engineering companies
 - Has extensive experience in Western Australia and in delivering mineral sands projects
- GRES will design and construct a 7.5Mtpa Stage 1 mineral processing plant and supporting infrastructure, de-risking c. 80% of Thunderbird's Stage 1 upfront capital cost of A\$463m
- All completion risk for the EPC contract sits with GRES, with:
 - Seasonal events already built into the cost of the EPC contract
 - Quality assurances through detailed performance, throughput and metallurgical guarantees
 - Ongoing metallurgical and operational support for 6 months post practical completion
- Engineering and design activities undertaken by GRES throughout 2018 has enabled Sheffield to assess several design developments focussed on increasing throughput, operational efficiencies and the functionality of the processing plant
 - Substantially de-risks metallurgical performance and overall project execution
- 100% of process design, site and plant layouts, general arrangements, earthworks and structural design is complete. This includes mechanical and electrical equipment specifications, vendor pricing confirmation, procurement plan and detailed project execution plans
- **GRES is ready for mobilisation**, which is anticipated to commence upon completion of equity funding.

Wet Concentrator Design and Layout



EPC Contract Scope

- · The EPC contract includes :
 - Plant area civils and process water
 - Wet concentrator plant and concentrate upgrade plant
 - Zircon and ilmenite processing plant
 - Low temperature roast plant (ilmenite upgrade)
 - Hot acid leach
 - Site administration complex, stores and process workshops
 - Bore field headworks and high voltage (HV) distribution
 - Internal roads and other infrastructure to support the processing operations
 - Operational and metallurgical support during the first six months of ramp-up



Outside of the EPC contract with GRES, the remaining A\$97m of Stage 1 capex will be delivered by Sheffield in the form of further EPC contracts or managed directly by Sheffield

Further EPC Tenders	Specification	Cost Estimate (A\$m)	Basis of Estimate
Power station	18MW	25	EPC Bid
LNG facility	350 kL (175t)	13	EPC Bid
Derby Shed	50,000t	7	Tender
Total		45	

- Almost 50% of owners works costs relate to well defined, direct cost scope items with cost estimates (see table on the left) based on tenders or fixed price style contracts
- The BFS BOO assumptions identified direct ownership operating cost reductions for major non-processing infrastructure. This has been supported by NAIF financing.
- Other direct cost items will be managed and delivered by Sheffield, further providing an opportunity to engage businesses within the local Kimberley region - significant progress made to date on many items provides confidence on final delivery

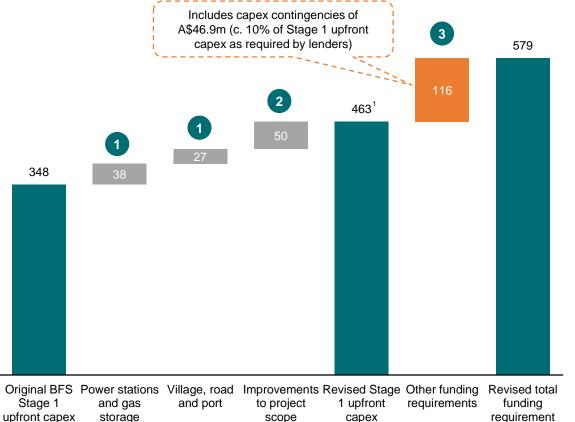
Other Direct Cost Items	Specification	Cost Estimate (A\$m)	Comment
Village	450 Rooms	10	324 rooms purchased, 52 rooms & mess build installed
Waste Water Treatment Plant	450 personnel	1	First WWTP Unit Installed and operational on agreed Fixed Price contract
Thunderbird Access Road	30 km sealed	10	18 km existing rebuilt to final profile on schedule of rates with local contractor
Communications	Data + mobile	1.5	Installed MW tower & mobile coverage, service contract (suspended)
Temporary Surface Tailings Storage Facility	Up to 3 years	3	Detailed design, ready for schedule or rates contract
Borefield	13 drill & case	1.5	Detailed design ready for fixed price contract
Mine services and trial pits	Mobilisation	6	Detailed design and Scope of Work, ready for schedule of rates contract
Village services	Const > Ops	5	Contract ready for execution on agreed man day rates
Ops readiness, project management	Labour & indirects	14	Owners Team and pre-operations preparedness
Total		52	

BFS (revised) stage 1 capital expenditure

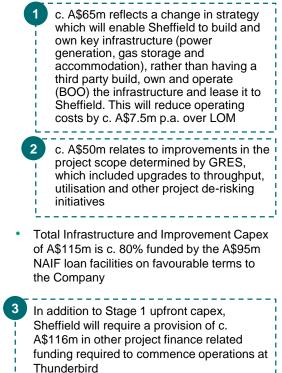


c. 80% of the revised Stage 1 upfront capex is subject to a fixed price EPC contract with GRES

Bridge From BFS Stage 1 Upfront Capex to Revised Funding Requirement (A\$m)



 Original BFS Stage 1 upfront capex of A\$348m, with Sheffield opting to invest a further A\$115m in Infrastructure and Improvement Capex to lower the operating cost base





US\$175m Taurus facility

- Lender: Taurus Mining Finance Fund and Taurus Mining Finance
 Annex Fund
- Syndicated facility agreement executed
- Will be underwritten by Taurus, and subsequently expected to be syndicated
- Some terms are summarised below
- Tranche A:
 - Borrower: Thunderbird Operations Pty Ltd ("TOPL")
 - Amount: US\$75m
 - Interest rate: USD LIBOR + 4.5% p.a.
 - Commitment fees on undrawn amounts: 2% p.a.
 - Tenor: 7 years
 - Repayable between Year 3.5 and Year 7
 - Senior secured facility¹
- Tranche B:
 - Borrower: TOPL
 - Amount: US\$100m
 - Interest rate: 8.5% p.a.
 - Commitment fees on undrawn amounts: 2% p.a.
 - Tenor: 7 years
 - Repayable at end of Year 7
 - Senior secured facility¹
- Revenue royalty of 0.50% (Years 1 4) and 0.75% (Years 5 22.5)
- Conditions precedent to drawdown: customary for a facility of this nature including (but not limited to) final due diligence and agreed equity spend
- Upfront fee is customary for a facility of this nature (50% due upon signing and the balance due on satisfaction of certain conditions precedent to drawdown of the facility)

A\$95m NAIF loan facilities

- Lender: State of Western Australia, under back-to-back loan from Northern Australia Infrastructure Fund ("NAIF") Board
- Non-binding Term Sheet, approved by NAIF Board. Some terms are summarised below
- Tranche C:
 - Borrower: TOPL
 - A\$30m Project Development Facility
 - Tenor: 15 years (from the signing of TOPL Syndicated Facility Agreement)
 - Straight line amortisation between Years 9 15
 - Senior secured¹
 - Interest rate: Confidential
- Tranche D:
 - Borrower: Thunderbird InfraCo Pty Ltd
 - A\$65m Infrastructure Development Facility
 - Tenor: 20 years (from the signing of TOPL Syndicated Facility Agreement)
 - Approximate credit foncier repayment profile, payable semi-annually, from the earlier of 12 months after Whole Project Completion Date and 3.5 years from signing the TOPL Syndicated Facility Agreement
 - Senior secured¹
 - To be used for on-site infrastructure, the upgrading of mine site roads, etc.
 - Interest rate: Confidential
- Conditions precedent: subject to definitive documentation being finalised and customary for a facility of this nature

Stage 1 development & commissioning timeline



The proposed timetable takes into account all foreseeable seasonal events, such as the wet season. Early works have already commenced

Month	1 2 3 4 5 6 7 8 9 10 11 12 13 14 15 16 17 18 19 20 21 22 23 24 25 26 27 28 29 30 31 32 33 34 35 36
Early Works	
Complete village	
Upgrade 30km road	
EPC Design & Engineering	
Wet plant	
Hot acid leach & dry plant	
Ilmenite plants	
Procurement	
Mechanical	
Electrical	
Platework, tanks and vessels	
Structural steel	
Piping and valves	
Construction	
Mobilisation	
Clear and grub site	
Civils and concrete	
Steel erection	
Mechanical and platework	
Piping	
Electrical & instrumentation	
Commissioning	
Wet plant	
Hot acid leach & dry plant	
Ilmenite plants	
1st Products	
Mag & non-mag stockpile	
Zircon	
HiTi	
Ilmenite plants	
Ramp Up	
Ramp up and testing	

Social licence to operate (SLTO)



Sheffield has actively worked with stakeholders to create and maintain a robust SLTO

- Central to Sheffield's strategy in the Kimberley region is its social licence to operate ("SLTO")
 - Built over eight years and based on formal and informal community relations practices alongside constant delivery of Sheffield's promises
- Sheffield's strategy focuses on:
 - Aboriginal engagement and advancement
 - Local content employment and workforce on a drive-in and drive-out basis (as opposed to fly-in, fly-out)
 - Low environmental and Aboriginal Heritage impact
 - Regional economic opportunities and local business development
- Sheffield's community engagement practices to date are built on strong stakeholder, social and community support for Thunderbird and ensures a positive foundation for project development, land access, construction and project operation
- Achieved through development and implementation of communication and consultation strategies which ensure stakeholders to the ports, Traditional Owners, pastoralists, local shires, government authorities, local businesses and local communities are informed and engaged positively
- Strongly supported by State and Federal Government, Thunderbird has a 42-year mine life which will see opportunity flow within the Kimberley region for future generations



Sheffield Community Project February 2019 with the Sisters of St John of God



Environmental Advisor Gayle Williams speaks to local community members at Community Engagement workshops (Broome, September 2018)

Thunderbird Energy Needs



Thunderbird is a conventional mineral sands project built in two stages with a mine life of 42 years



Thunderbird Village communications tower

Thunderbird Energy Needs

- Conventional and simple heavy mineral sands processing circuit including:
- Mining Unit Plant (MUP)
- Wet Concentrate Plant (WCP)
- Concentrate Upgrade Plant (CUP)
- Hot Acid Leach (HAL)
- Ilmenite Processing Plant (MAG)
- Mineral Separation Plant (non-MAG)
- Thunderbird accommodation village and associated facilities
- Bore field
- Other site facilities (gas storage, power station, etc)
- Stage 1 operations calculated demand of 16MW increasing to 32MW for Stage 2 operations.



NAIF debt allows Sheffield to own infrastructure and reduce operating costs



Outsource

- The Thunderbird Bankable Feasibility Study ("BFS"), March 2017, contemplated the provision of on-site power generation, gas storage facilities and accommodation village to be funded by third parties on an outsourced Build-Own-Operate (BOO) basis
- This option employs higher capital costs, increasing life of mine operating costs

Insource

- The Northern Australia Infrastructure Facility ("NAIF") Board investment decision enables Sheffield to insource and own the power generation, on commercially attractive terms
- The funding allows reduction of overall operating costs pushing Thunderbird into one of the better revenue to cost ratio projects globally


Fuel Supply Solution



Long term LNG Supply Agreement underpins Thunderbird energy needs

- Sheffield has secured a 15-year agreement with Woodside Energy Limited (Woodside) and Energy Developments Pty Ltd (EDL) for the supply and delivery of liquified natural gas (LNG) to the Thunderbird.
- LNG will be trucked approximately 900 kms from Dampier to Thunderbird
- The supply contract creates synergies with other LNG supply to towns and communities in the Kimberley





- LNG will be supplied from Woodside's Pluto LNG Truck Loading Facility in Karratha and transported to Thunderbird's LNG storage facility by a newly formed joint venture between Woodside and EDL.
- The joint venture will own and operate a purpose-built road tanker fleet to deliver the LNG to Thunderbird
- The use of LNG for Thunderbird's energy needs is a low emission alternative that reduces the carbon footprint when compared to other sources of fuel supply



Focus on region supply, local people and local businesses

- Reliable, efficient, clean: The advantage of using LNG at Thunderbird include providing a low cost, low emission fuel source.
- Value creation: the LNG arrangement will enable Sheffield to capture long-term gas supply cost savings that were not contemplated in the BFS, March 2017.
- · Regionally sourced fuel consumed within the region and not exported
- The NAIF funding enables in-sourcing, providing significant reduction in operating costs compared to BFS assumptions representing new value.
- Provides pathway for Sheffield to own the infrastructure and provides for lower operating costs when compared to the Thunderbird BFS.
- NAIF's approval of a loan on the terms and tenor defined in the term sheets is a significant milestone for Thunderbird and will underpin many hundreds of jobs in the Kimberley region over several decades.







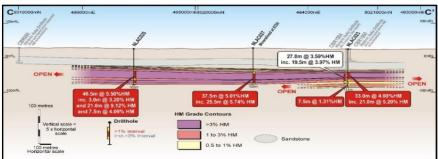
Significant regional exploration upside



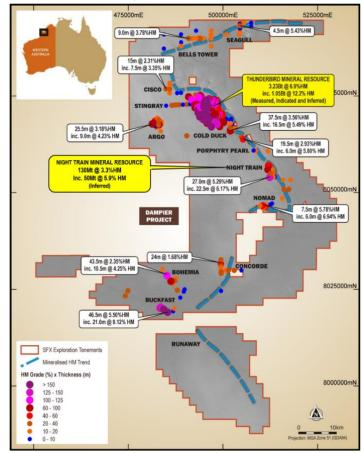
Strategic value of the Dampier Project demonstrated through multiple discoveries made along a 160km long trend

- Exploration has delineated 14 zones of significant mineralisation along a 160km long highly mineralised trend which extends from Seagull in the north to Runaway in the south (see picture on the right)¹
- Maiden high grade Mineral Resource outlined at Night Train 1
- Three substantial new mineral sands discoveries have been outlined at Buckfast, Bohemia and Concorde
 - Characterised by broad sheet-like geometries, thick (up to 51m) intersections, and mineral assemblages with high proportions of VHM dominated by leucoxene, altered ilmenite and zircon with low to moderate levels of trash
 - Opens up a new 60km long highly prospective corridor south of Thunderbird
- Thick high grade intervals have been intersected, including;
 - 46.5m @ 5.50 % HM from 57.0m (NLAC025), including 21.0m @ 9.12% HM from 64.5m (Buckfast)
 - 37.5m @ 5.01% HM from 67.5m (NLAC027), including 25.5m @ 5.74% HM from 75m (Buckfast)
- Numerous targets identified for follow-up drilling scheduled for Q2-Q3 2019
- New tenement applications lodged to cover an additional 600km² of prospective ground

Buckfast – Cross Section²



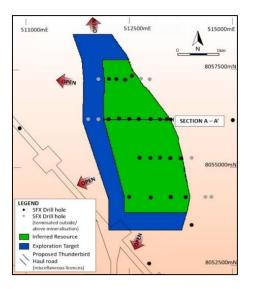
Dampier Project – Regional Plan¹



Night Train deposit



Night Train confirmed as a major new mineral sands deposit

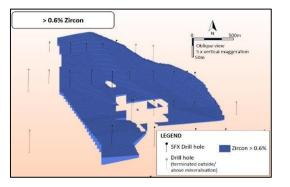


- Maiden high grade Mineral Resource outlined at Night Train with high in-situ zircon grades and high mineral assemblage value
- Located just 20km south of the Thunderbird deposit and 2km from the recently constructed Thunderbird mine access road
- Includes coherent high-grade component of 50Mt @ 5.9% HM, containing 2.6Mt of VHM
- Additional large exploration target of 80Mt to 100Mt at 3.0% to 4.0% HM estimated at Night Train
- Further discoveries have the potential to extend Thunderbird's 42 year mine life and will provide greater flexibility for future development

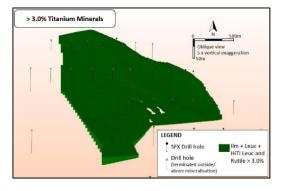
Night Train Deposit Mineral Resource¹

				Valuable HM grade (In-Situ, %)					
Category	Cut off (HM%)	Material (Mt)	HM (%)	Zircon	HiTi Leucoxe ne	Leucoxe ne	Ilmenite		
Inferred	1.2	130	3.3	0.5	0.2	1.5	0.7		
Inferred	2.0	50	5.9	0.8	0.3	2.9	1.1		

Resource block model > 0.6% in-situ zircon grade



> 3.0% combined in-situ titanium mineral grade



Panned HM from Night Train



The potential quantity and grade of the Exploration Target is conceptual in nature, as there has been insufficient exploration to estimate a Mineral Resource and it is uncertain if further exploration will result in the estimation of a Mineral Resource.

1. Refer to ASX announcement 31 January 2019, Competent Person Statement is located on Slide 2 of this Presentation



- · Thunderbird is a large high grade deposit with a 42 year mine life
- · Thunderbird is the largest undeveloped zircon deposit in the world
- · The project is fully permitted and shovel ready
- Multiple exploration discoveries confirms a new zircon rich province
- Consensus supports a significant zircon structural supply deficit for the next decade
- · Industry and consumers have indicated the need for Thunderbird to come on stream
- ~A\$340m of debt secured confirming quality of project economics
- EPC turnkey contract signed with leading Australian engineering group
- BFS update targeting capital reduction and improvement of Thunderbird economics
- · Leading global bank UBS appointed to seek a strategic partner



Appendix A Other information

Experienced Board and management





Will Burbury Non-Executive Chairman

Previously Chairman of Warwick Resources Limited in 2009 and was formerly a director of Lonrho Mining Limited (ASX: LOM) and an executive of Nkwe Platinum Ltd (ASX: NKP)



Bruce McQuitty Non-Executive Director

35 years experience in the mining and civil construction industries and was previously Managing Director of Warwick Resources Limited



CFO / Company Secretary CPA with over 25 years experience in the resources sector working across Africa and Australia

Mining engineer with over 40 years

development and operation of mines in

experience leading the financing,

Bruce McFadzean

Managing Director

Australia and overseas

Mark Di Silvio

experience Australian resources sector

Technical Director

Geologist with over 30 years

David Archer



Chief Operating Officer

Vanessa Hughes

in Australia and Africa

Community

Mining engineer with over 25 years technical and operating experience in the resources industry, both in Australia and overseas



Jim Netterfield General Manager Process & Engineering

Mechanical engineer with a proven track record in successfully managing mineral development projects through to production



Geoff Williams General Manager Operations

Mining engineer with over 25 years mining experience in operational roles. A resident of Broome, having lived and worked in the Kimberley for many years



Neil Patten-Williams General Manager Manager

Experienced mineral sands marketing and operations manager with over 18 years experience in the mineral sands industry.

TBA Proiect Director

Oversee and hold to account, the delivery of the EPC contract for the process plant & other non-processing infrastructure construction works for the Thunderbird Project



Justin King Community Superintendent

General Manager People &

Qualified human resource executive

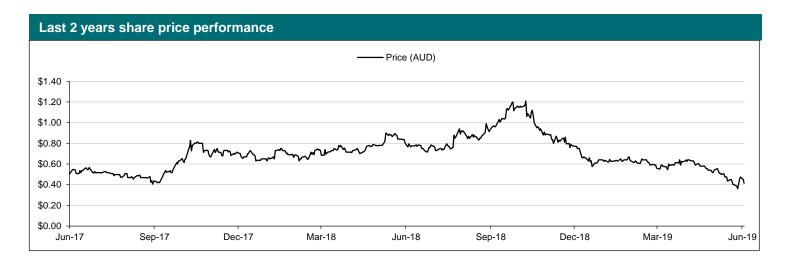
with more than 25 years experience

A trusted community leader in the Kimberley region with experience as Aboriginal Liaison Officer within the mining sector & an abiding commitment to Aboriginal people

Sheffield snapshot



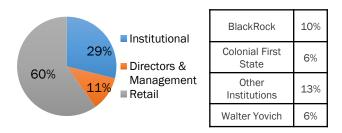
Sheffield is focused on development of the large scale, high quality Thunderbird mineral sands project



Capitalisation

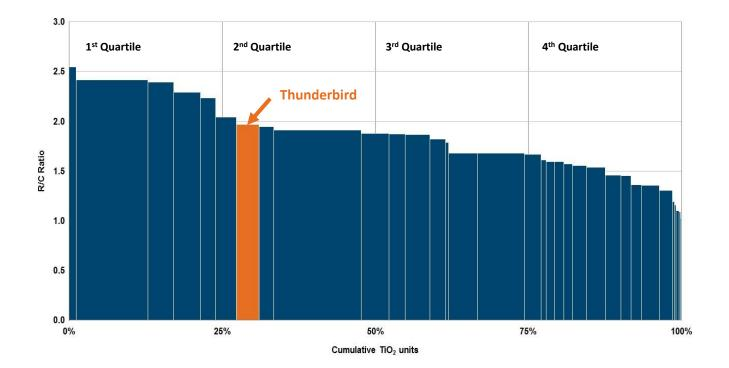
Share price (4-Jun-2019)	A\$/sh	\$0.42
Ordinary shares outstanding	т	258
Market capitalisation	A\$m	\$107
(+) Debt	A\$m	nil
(-) Cash (31-Mar-2019)	A\$m	\$5.8
Enterprise value	A\$m	\$101

Major Shareholders





TZMI assess Thunderbird to have a competitive revenue to cost ratio



Source: TZMI

Notes:

1. Cautionary Statement: Thunderbird's cost position is as estimated by TZMI and based on the March 2017 Thunderbird BFS, and assuming a 4 year production period following Stage 1 ramp-up (Year 3 to Year 7 of operation) based on Sheffield BFS. Accordingly, the information set out in this slide is not and should not be interpreted as a forecast. Sheffield does not have sufficient certainty (and therefore does not yet have a reasonable basis) in order to issue any cost or revenue forecasts)

2. 2020 Cost Curve as presented by TZMI

3. Note that several of the competitors presented here are integrated producers of downstream feedstock and associated by products



Thunderbird deposit ore reserves^{1,4}

Valuable Heavy Mineral (VHM) in-situ grade

	Ore Tonnes	In-situ HM	HM Grade - (%)		Valuable HM G	Slimes	Osize		
Category	(millions)	Tonnes (millions)		Zircon %	HiTi Leuc %	Leuc %	Ilmenite %	(%)	(%)
Proved	235.8	31.4	13.3	1.00	0.29	0.26	3.55	16.5	13.7
Probable	444.8	45.4	10.2	0.80	0.26	0.26	2.85	15.2	11.0
Total	680.5	76.8	11.3	0.87	0.27	0.26	3.10	15.7	12.0

Mineral asse	Mineral assemblage as percentage of HM grade									
	Ore Tonnes	In-situ HM	Tonnes HM Grade -		Mineral Ass	Slimes	Osize			
Category	(millions) I on	Tonnes (millions)		Zircon (%)	HiTi Leuc (%)	Leuc (%)	Ilmenite (%)	(%)	(%)	
Proved	235.8	31.4	13.3	7.5	2.2	1.9	26.7	16.5	13.7	
Probable	444.8	45.4	10.2	7.8	2.5	2.6	28.0	15.2	11.0	
Total	680.5	76.8	11.3	7.7	2.4	2.3	27.4	15.7	12.0	

- 1. Ore Reserves are presented both in terms of in-situ VHM grade, and HM assemblage. Tonnes and grades have been rounded to reflect the relative accuracy and confidence level of the estimate, thus the sum of columns may not equal. Ore Reserve is reported to a design overburden surface with appropriate consideration of modifying factors, costs, mineral assemblage, process recoveries and product pricing.
- 2. The in-situ grade is determined by multiplying the HM Grade by the percentage of each valuable heavy mineral within the heavy mineral assemblage.
- 3. Mineral Assemblage is reported as a percentage of HM Grade, it is derived by dividing the in-situ grade by the HM grade.
- 4. Ore Reserves reported for the Dampier Project were prepared and first disclosed under the JORC Code (2012), refer to Sheffield's ASX announcement dated 16 March 2017 for further detail.



THUNDERBIRD DEPOSIT MINERAL RESOURCE^{1,2,7}

Cut-off (HM%)	Mineral Resource Category	Material Tonnes (millions)	In-situ HM Tonnes (millions)	HM Grade ³ (%)	Valuable HM Grade (In-situ) ⁴					
					Zircon (%)	HiTi Leuc (%)	Leuc (%)	llmenite (%)	Slimes (%)	Osize (%)
> 3% HM	Measured	510	45	8.9	0.71	0.20	0.19	2.4	18	12
	Indicated	2,120	140	6.6	0.55	0.18	0.20	1.8	16	9
> 3% FIM	Inferred	600	38	6.3	0.53	0.17	0.20	1.7	15	8
	Total	3,230	223	6.9	0.57	0.18	0.20	1.9	16	9
	Measured	220	32	14.5	1.07	0.31	0.27	3.9	16	15
7.50(11)4	Indicated	640	76	11.8	0.90	0.28	0.25	3.3	14	11
>7.5% HM	Inferred	180	20	10.8	0.87	0.27	0.26	3.0	13	9
	Total	1,050	127	12.2	0.93	0.28	0.26	3.3	15	11
	Mineral Deserves	Material Tonnes	In site LINA Tanana	HM Grade	Mineral Assemblage ⁵				Slimes	Oning
Cut-off (HM%)	Mineral Resource Category	(millions)	In-situ HM Tonnes (millions)	(%)	Zircon (%)	HiTi Leuc (%)	Leuc (%)	Ilmenite (%)	(%)	Osize (%)
	Measured	510	45	8.9	8.0	2.3	2.2	27	18	12
> 3% HM	Indicated	2,120	140	6.6	8.4	2.7	3.1	28	16	9
, 0,01 m	Inferred	600	38	6.3	8.4	2.6	3.2	28	15	8
	Total	3,230	223	6.9	8.3	2.6	2.9	28	16	9
>7.5% HM	Measured	220	32	14.5	7.4	2.1	1.9	27	16	15
	Indicated	640	76	11.8	7.6	2.4	2.1	28	14	11
	Inferred	180	20	10.8	8.0	2.5	2.4	28	13	9
	Total	1,050	127	12.2	7.6	2.3	2.1	27	15	11

THUNDERBIRD DEPOSIT CONTAINED VALUABLE HM (VHM) IN MINERAL RESOURCES1.26

Cut-off (HM%)	Mineral Resource Category	Zircon Tonnes (thousands)	HiTi Leucoxene Tonnes (thousands)	Leucoxene Tonnes (thousands)	Ilmenite Tonnes (thousands)	Total VHM Tonnes (thousands)
	Measured	3,600	1,000	1,000	12,000	17,700
>3% HM	Indicated	11,800	3,800	4,300	39,100	59,000
>3% FIN	Inferred	3,200	1,000	1,200	10,500	15,900
	Total	18,600	5,900	6,500	61,700	92,600
	Measured	2,300	700	600	8,400	12,000
>7.5% HM	Indicated	5,800	1,800	1,600	21,000	30,200
>7.5% FIVI	Inferred	1,600	500	500	5,600	8,200
	Total	9,700	3,000	2,700	35,000	50,400

1. Refer to ASX announcement of 30 January 2019 ("Quarterly Activities Report") for further information, explanations and qualifications

- 2. The Thunderbird Mineral Resources are reported inclusive of (not additional to) Ore Reserves. The Mineral Resource reported above 3% HM cut-off is inclusive of (not additional to) the Mineral Resource reported above 7.5% HM cut-off.
- 3. All tonnages and grades have been rounded to reflect the relative accuracy and confidence level of the estimate and to maintain consistency throughout the table, therefore the sum of columns may not equal.
- 4. Total heavy minerals (HM) is within the 38µm to 1mm size fraction and has been reported as a percentage of the total material quantity.
- 5. The Valuable HM in-situ grade is reported as a percentage of the total material quantity and is determined by multiplying the percentage of total HM by the percentage of each valuable heavy mineral within the HM assemblage at the resource block model scale.
- The Mineral Assemblage is represented as the percentage of HM grade. Estimates of mineral assemblage are determined by screening and magnetic separation. Magnetic fractions were
 analysed by QEMSCAN for mineral determination as follows: >90% liberation and; Ilmenite 40-70% TiO₂; Leucoxene 70-94% TiO₂; High Titanium Leucoxene (HiTi Leucoxene) >94% TiO₂ and
 Zircon 66.7% ZrO₂+HfO₂.

The non-magnetic fraction was analysed by XRF and minerals determined as follows: Zircon ZrO₂+HfO₂/0.667 and HiTi Leucoxene TiO₂/0.94.

- 7. The VHM inventory is derived from information in the Mineral Resource tables.
- 8. The Mineral Resource estimate was prepared and first disclosed under the JORC Code (2012), refer to Sheffield's ASX announcement dated 5 July 2016 for further detail.



Night Train Mineral Resources: Valuable Heavy Mineral in-situ grade¹

		Ore Tonnes (Mt)	- HM Grade (%)	Valuable Heavy Mineral Grade (In-situ) ^{2,3}					
Mineral Resource Category	Cut off (HM%)			Zircon (%)	HiTi Leucoxene & Rutile (%)	Leucoxene (%)	llmenite (%)	Slimes ((%)	Oversize (%)
Inferred	1.2	130	3.3	0.45	0.18	1.5	0.71	8.7	2.2
Inferred	2.0	50	5.9	0.82	0.33	2.9	1.06	10.2	2.2

Night Train Mineral Resources: In-Situ Tonnes¹

		- HM Tonnes (Mt)	In-situ Tonnes ⁴						
Mineral Resource Category	Cut off (HM%)		Zircon (kt)	HiTi Leucoxene & Rutile (kt)	e Leucoxene (kt)	llmenite (kt)	Total VHM (kt)		
Inferred	1.2	4.2	560	220	1,900	900	3,590		
Inferred	2.0	3.0	420	170	1,500	540	2,600		

Notes:

- 1. Refer to ASX Announcement on 31 January 2019 titled "High Grade Maiden Mineral Resource at Night Train" for further information, explanations and qualifications. The Mineral Resource estimate was prepared by Optiro Pty Ltd and disclosed under the JORC Code (2012). Total HM is within the 38µm to 1mm size fraction and reported as a percentage of the total material, slimes is the -38µm fraction and oversize is the +1mm fraction. Tonnes and grades have been rounded to reflect the relative accuracy and confidence level of the estimate, thus the sum of columns may not equal
- 2. In-situ assemblage grade is determined by multiplying the percentage of total HM by the percentage of each valuable heavy mineral within the heavy mineral assemblage at the resource block model scale
- 3. Estimates of Mineral Assemblage are presented as percentages of the Total Heavy Mineral (THM) component of the deposit, as determined by magnetic separation, QEMSCANTM and XRF for one of 12 composite samples. Magnetic fractions were analysed by QEMSCANTM for mineral determination as follows: ilmenite: 40-70% TiO₂ >90% liberation; leucoxene: 70-90% TiO₂ >90% liberation; high titanium leucoxene (HiTi leucoxene) and rutile combined > 90% TiO₂ liberation, and zircon: 66.7% ZrO₂+HfO₂ >90% liberation. The non-magnetic fraction was submitted for XRF analysis and minerals determined as follows: zircon: ZrO₂+HfO₂ >0.667 and high titanium leucoxene (HiTi leucoxene): TiO₂/0.667 and high titanium leucoxene (HiTi leucoxene): TiO₂/0.94. HM assemblage determination was by the QEMSCANTM process for 11 of 12 composite samples which uses observed mass and chemistry to classify particles according to their average chemistry, and then report mineral abundance by dominant % mass in particle. For the TiO₂ minerals the following breakpoints were used to distinguish between ilmenite 40% to 70% TiO₂, leucoxene 70% to 90% TiO₂, high TiO₂ leucoxene and rutile > 90%

4. The contained in-situ tonnes for the valuable heavy minerals were derived from information from the in-situ grades and tonnes of the Mineral Resource